## **DISTRICT STRATEGIC PRIORITIES**

# Enrollment Recovery and Free Community College

BOARD OF TRUSTEES RETREAT FEBRUARY 4, 2023



## District Enrollment Recovery





## Spring Campaign Goals

#### Goal 1: Stabilize enrollments

- Goal 2: Increase representation among underserved and minoritized communities
- Goal 3: Raise awareness and elevate perception of the colleges



## Spring Campaign Impact

		Spring 2022			Spring 2023	Percent Change from Spring 2022 to Spring 2023		
	Unique	% of Total		Unique	% of Total		Unique	
Total	Headcount	Headcount	Enrollment	Headcount	Headcount	Enrollment	Headcount	Enrollment
Total	13,156	100.0%	36,262	14,409	100.0%	41,601	+9.5%	+14.7%

\*Note: Enrollment data as of 1/31/2023

- It worked... no really...it worked!
- More than 12,000 students who reside in San Mateo County are benefiting from support authorized under SB 893 in the Spring 2023 semester.
- Students identifying as first-generation increased by more than 7%.
- Students identifying as Latinx (+12%), Black (+7%), and Pacific Islander (+6%) all increased compared to Spring 2022.

## Continued Enrollment Recovery: Districtwide



Cañada College • College of San Mateo • Skyline College

#### DROP THE FEES. COLLEGE OF SAN MATEO IS FREE



#### DROP THE FEES. SKYLINE COLLEGE IS FREE

DROP THE FEES. CAÑADA COLLEGE IS FREE





### Summer and Fall and Spring

- Recommend continuing Free College marketing campaign and Brand Awareness Campaign.
  - Districtwide and geo-fenced College markets using current zip-code distribution.
  - Continue current focus populations
  - Continue to utilize productive "bottom of the funnel" media channels
    - YouTube
    - Responsive Display
    - Responsive Search
    - Display Retargeting

- Campaign Landing Pages
  - ► <u>The District</u>
  - ► <u>College of San Mateo</u>
  - ► <u>Skyline College</u>
  - ► <u>Cañada College</u>

## Continued Enrollment Recovery: Colleges



Cañada College • College of San Mateo • Skyline College

#### DROP THE FEES. COLLEGE OF SAN MATEO IS FREE



#### DROP THE FEES. SKYLINE COLLEGE IS FREE



SMCCCD Strategic Initiative:

## Free Community College



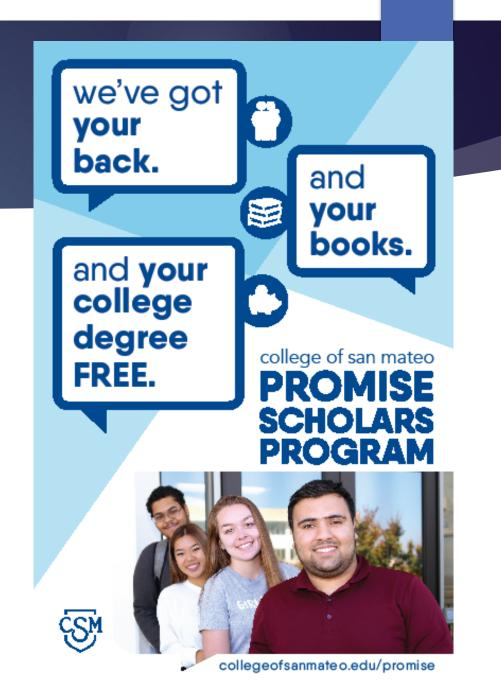


### How it Started

#### Board Investment

- \$6.75M in 2021-22 for the expansion of three critical components of the Free Community College strategic initiative:
  - CCAP Dual Enrollment expansion
  - ► OER/ZTC Expansion
  - Promise Scholars Program (PSP) expansion

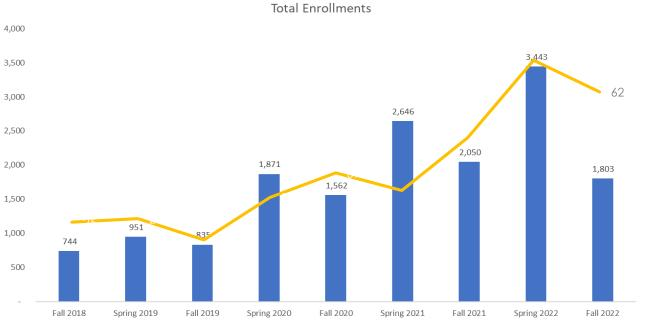




### CCAP Dual Enrollment

Current CCAP Agreements

- Cabrillo USD
- Jefferson UHSD
- San Mateo UHSD
- Sequoia UHSD
- South San Francisco USD
- San Mateo COE
- ► Three awaiting approval...



Source: SAP BusinessObjects Reporting: Dual Enrollment HS Student Profile, SMCCCD

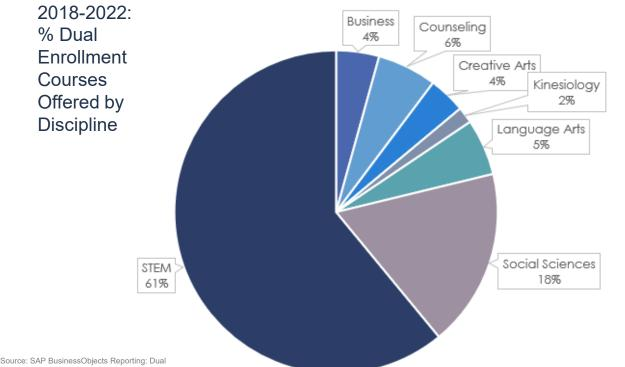


Number of courses offered

#### Program Overview

Focus Population: High-promise high school students that may not have previously been considered for "college track" coursework.

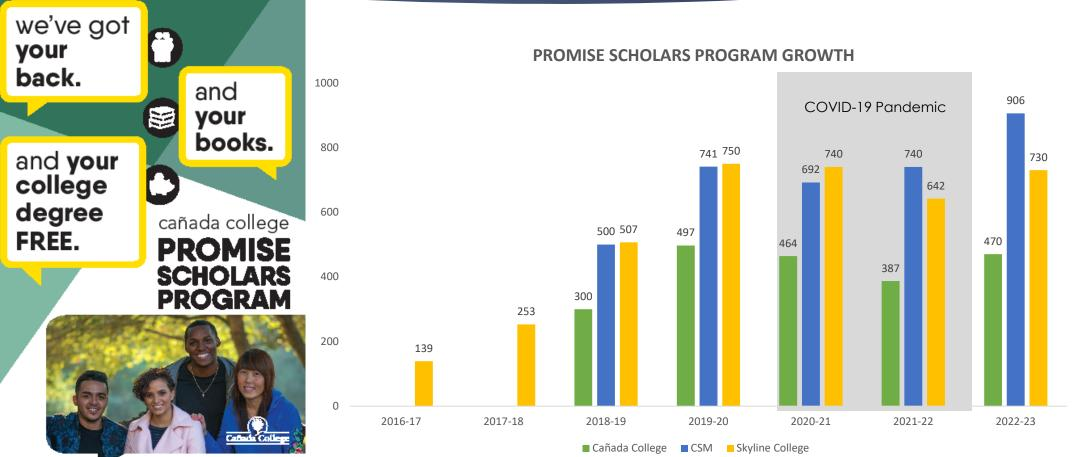
Goal: Increase <u>access</u> for disproportionally impacted students to engage in clear and distinct Guided Pathways designed to transition to postsecondary education or career





Source: SAP BusinessObjects Reporting: Du Enrollment HS Student Profile, SMCCCD

#### Promise Scholars Program



Source: SAP BusinessObjects Reporting: Promise Cohort Counts, SMCCCD

SAN MATEO COUNTY COMMUNITY COLLEGE DISTRICT

canadapromise.com

## OER and ZTC



#### ZERO TEXTBOOK COST

#### Textbook Affordability Solutions at Skyline College

#### WHERE WE ARE NOW



Skyline College has continued to support and expand faculty development, adoption, and use of Zero Textbook Cost (ZTC) course materials. ZTC materials offer access to free course materials for ALL Skyline students – regardless of program, cohort, enrollment status, or county of residence. The one-time investment in faculty ZTC course development yields contextualized course materials and perpetual savings to both students and the college. The ZTC team will continue to promote faculty development and adoption of ZTC course materials working toward the goal of implementing Skyline College's next ZTC degree or certificate pathway to completion.

#### CUMULATIVE IMPACT OF ZTC & LTC





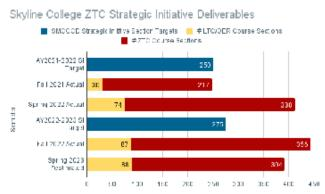
50,751 students have enrolled in ZTC & LTC classes since Spring 2018

\$7,817,781 Estimated cumulative student savings

2TC Impact Spring 2018 through Fail 2022

356 ZTC & 87 LTC class sections offered by 172 unique faculty in Fall 2022

#### **ZTC & LTC STRATEGIC INITIATIVE RESULTS**



The District's Strategic Initiative funding has been used to support additional faculty course development and adoption of nocost course materials. Based on increased faculty use of ZTC course materials, Skyline College has met and exceeded its strategic initiative targets for ZTC & LTC course offerings.

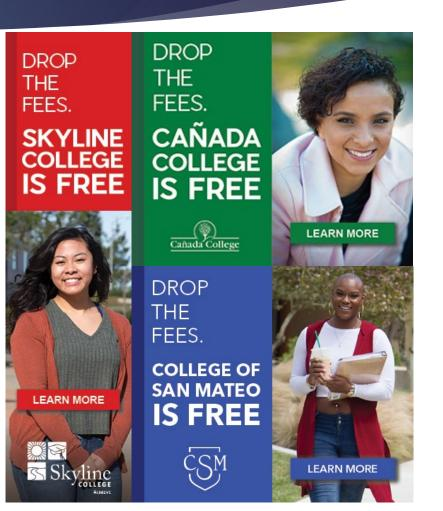
#### **DID YOU KNOW?**



Source: SMCCCD Open Education Week 2021 Student Survey, n=505

### How It's Going – SB893

- SB 893 is a part of the Free Community College of the San Mateo County Community College District (SMCCCD)
- Senator Josh Becker (13<sup>th</sup> CA Senate District) introduced Senate Bill 893 (<u>SB 893</u>), co-authored by Assembly members Kevin Mullin and Marc Berman
- With SB 893, SMCCCD waived enrollment fees for all students who reside in San Mateo County for the Spring 2023 Semester



## How It's Going – SB 893 Spring 2023

Spring 2023	CCPG	EFC=< 600% (No CCPG)	Undocu Students	Sub-Total All Fees	SB893 Enrollment Fees Waived (no CCPG or SB893 Other)	SB893 Enrollment Fees Waived	Sub-Total Enrollment Fees Only	Total	
Full Time (12+ units)	2,103	518	8	2,629	143	1,795	1,938	4,559	
Part Time (6-11 units)	1,377	188	47	1,612	60	2,701	2,761	4,326	
Less Than Part Time (>6 units)	535	60	41	636	19	2,612	2,631	3,226	
Total	4,015	766	96	4,877	222	7,108	7,330	12,111	

- More that 12,000 students who reside in San Mateo are receiving support under SB 893.
- Total current cost for Spring is ~\$3.5M for just fees.
- Enrollment fees account for just over ~\$3M.



#### DROP THE FEES. CAÑADA COLLEGE IS FREE



Cañada College

## How It Could Go – SB893

- Breadth of support vs. Depth of support
  - Balancing a focus on increasing enrollment with supporting students' Total Cost of Education (TCE) to completion
  - Balancing supporting the maximum number of students with providing support for specific populations



### How It Could Go – SB893

Spring 2023 Scenarios	Spring 2023 Interim SB 893 Policy	Interim Policy with FT/PT	Interim Policy with Ed Goal and FT/PT	Interim Policy with Need, Ed Goal and FT/PT
Total Number of Students Need Based	4,877	4,241	3,892	3,892
Enrollment Fees	\$469,246	\$451,168	\$412,919	\$412,919
Other Fees	\$329,128	\$307,750	\$288,569	\$288,569
Sub-Total Fees Paid for Need Based	\$798,374	\$758,918	\$701,488	\$701,488
Total Number of Students Not Need Based	7,330	4,699	3,423	-
Enrollment Fees	\$2,701,028	\$2,319,757	\$1,758,166	\$-
Other Fees	\$-	\$-	\$-	\$-
Total Fees Paid for not Need Based	\$2,701,028	\$2,319,757	\$1,758,166	\$-
Total Number of Students as of 1/27/23	12,207	8,940	7,315	3,892
Total Fees Paid	\$3,499,402	\$3,078,675	\$2,459,654	\$701,488



#### How It Could Go – SB893

Annual Scenarios	Spring 2023 Interim SB 893 Policy		Interim Policy with FT/PT	Interim Policy with Ed Goal and FT/PT	Interim Policy with Need, Ed Goal and FT/PT	
Total Number of Students Need Based	4,877		4,241	3,892	3,892	
Enrollment Fees	\$938,492		\$902,336	\$825,838	\$825,838	
Other Fees	\$658,255		\$615,499	\$577,138	\$577,138	
Sub-Total Fees Paid for Need Based	\$1,596,747		\$1,517,835	\$1,402,976	\$1,402,976	
Total Number of Students Not Need Based	7,330		4,699	3,423	-	
Enrollment Fees	\$5,402,056		\$4,639,514	\$3,516,332	\$-	
Other Fees	\$-		\$-	\$-	\$-	
Total Fees Paid for not Need Based	\$5,402,056		\$4,639,514	\$3,516,332	\$-	
Total Number of Students as of 1/27/23	12,207		8,940	7,315	3,892	
Total Fees Paid	\$6,998,803		\$6,157,349	\$4,919,308	\$1,402,976	



Annual Scenarios	Spring 2023 Interim SB 893 Policy	Policy with FT/PT	Policy with Ed Goal and FT/PT	Policy with Need, Ed Goal and FT/PT	
Total Number of Students as of 1/27/23	12,207	8,940	7,315	3,892	
Total Fees Paid	\$6,998,803	\$6,157,349	\$4,919,308	\$1, <b>4</b> 02,976	
Additional Fees or Support					
Transportation	\$1,347,500	\$3,060,500	\$2,816,000	\$2,816,000	
Summer Term (Need Based, includes textbook)	\$314,402	\$314,402	\$258,834	\$258,834	
Summer Term (Not Need Based, FT/PT Not Applicable)	\$765,141	\$765,141	\$399,280	\$-	
Child Care (Need Based for 12 mo)	\$428,400	\$428,400	\$428,400	\$428,400	
Textbooks	\$5,089,200	\$5,089,200	\$4,670,400	\$4,670,400	
Technology (Need Based) Annual New Students	\$1,715,000	\$1,568,000	\$1,427,000	\$1,427,000	
Technology (Need Based) One Time (Continuing and Returning Students)	\$4,613,000	\$4,027,000	\$3,726,000	\$3,726,000	
Material/Equipment Cost for Specialized Programs	\$1,073,200	\$1,073,200	\$1,073,200	\$1,073,200	
Study Abroad	\$990,000	\$990,000	\$990,000	\$990,000	SAN MATEO COUNTY COMMUNITY COLLEGE DISTRICT
Grand Total	\$23,334,646	\$23,473,192	\$20,708,422	\$16,792,810	Cañada College • College of San Mateo • Skyline College

## Structured Student Support

- Promise Scholars Program (PSP)
  - Part-time Model expansion
- Dream Centers and Undocumented Student Supports
- Project Change, Rising Scholars, and Support for System Impacted Students
- SparkPoint Centers and Basic Needs Support
  - ▶ Food, Housing, and Transportation



#### COLLEGE OF SAN MATEO



BRIDGING THE GAP FROM INCARCERATION TO EDUCATION



## Questions?

#### FOR MORE INFORMATION, VISIT: <u>WWW.SMCCD.EDU/FREECOLLEGE/</u>

