

# Canada College Employee Characteristics Fall 2014

Office of Planning, Research, and Institutional Effectiveness

This report highlights Cañada College's employee's characteristics for Fall 2014 including:

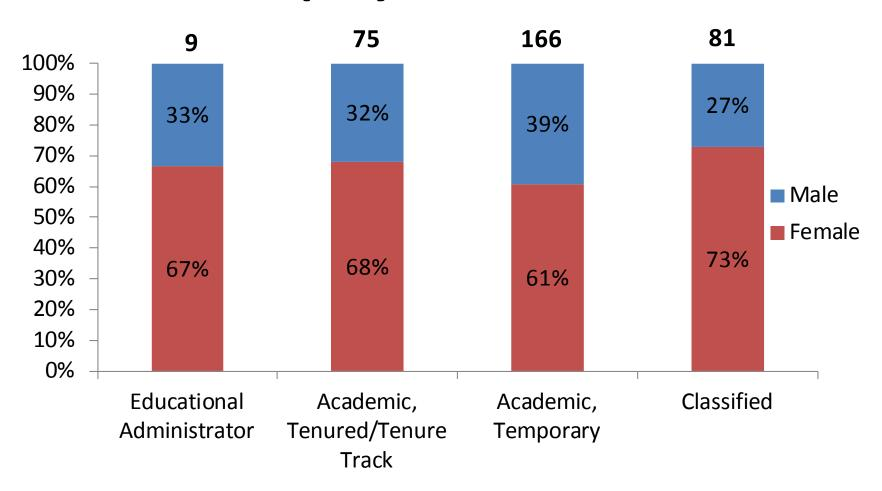
- ☐ Gender
- ☐ Ethnicity
- ☐ Age
- ☐ Employee's classification
  - educational administrators
  - academic tenured/track
  - academic temporary
  - classified professional

The data was from the State Chancellor's Office Data Mart. <a href="http://datamart.cccco.edu/Faculty-5taff/Default.aspx">http://datamart.cccco.edu/Faculty-5taff/Default.aspx</a>

## Cañada College in the fall 2014 has:

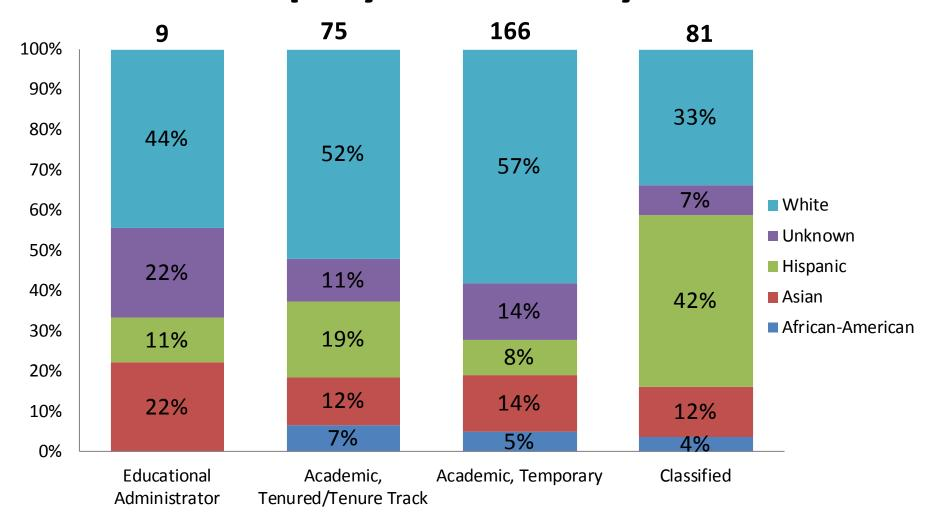
- 9 educational administrators
- 75 academic tenured/track (full-time faculty)
- 166 academic temporary (part-time faculty)
- 81 classified professional
- A total of 331 employees

## Cañada Employee Gender Fall 2014



Cañada College has more female employees than male employees across the employee classifications—educational administrator, academic tenured/track, academic temporary, and classified professionals. The gender proportion reflects our student population.

### Cañada Employee Ethnicity Fall 2014



The ethnicity distribution for our classified employees reflects our student population.

<sup>\*</sup> If the ethnic group has less than 5 people, it is not displayed (multi race, American Indian, and Pacific Islander.)

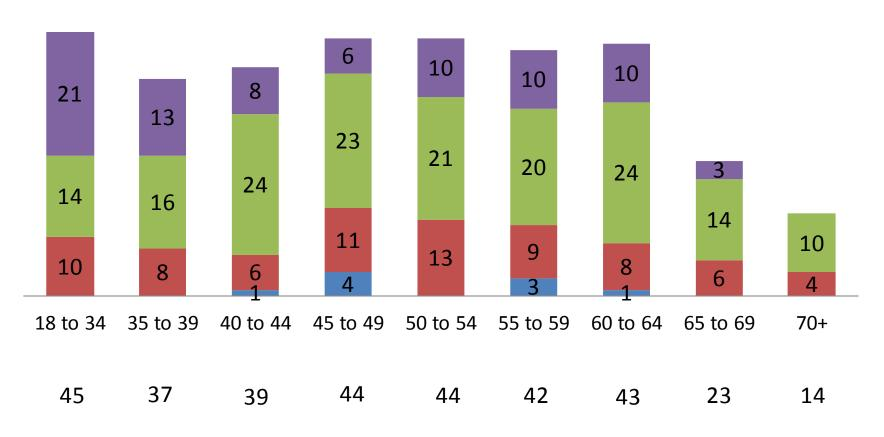


## Cañada Employee Age Fall 2014

- Educational Administrator
- Academic, Tenured/Tenure Track

Academic, Temporary

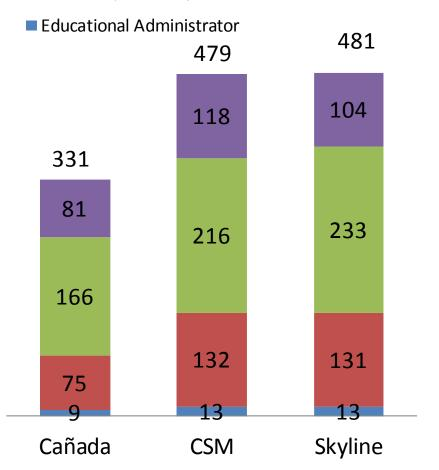
Classified



What is Cañada College's employee's characteristics comparing with our two sister colleges?

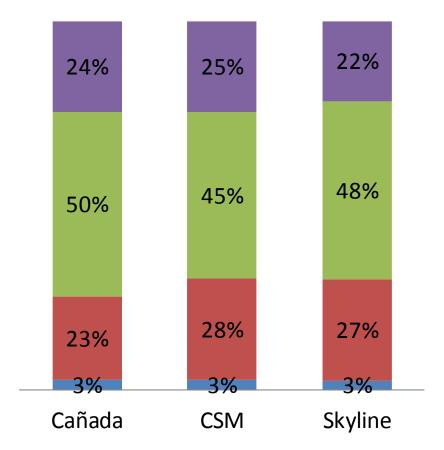
## Number of Employee Classification Fall 2014

- Classified
- Academic, Temporary
- Academic, Tenured/Tenure Track

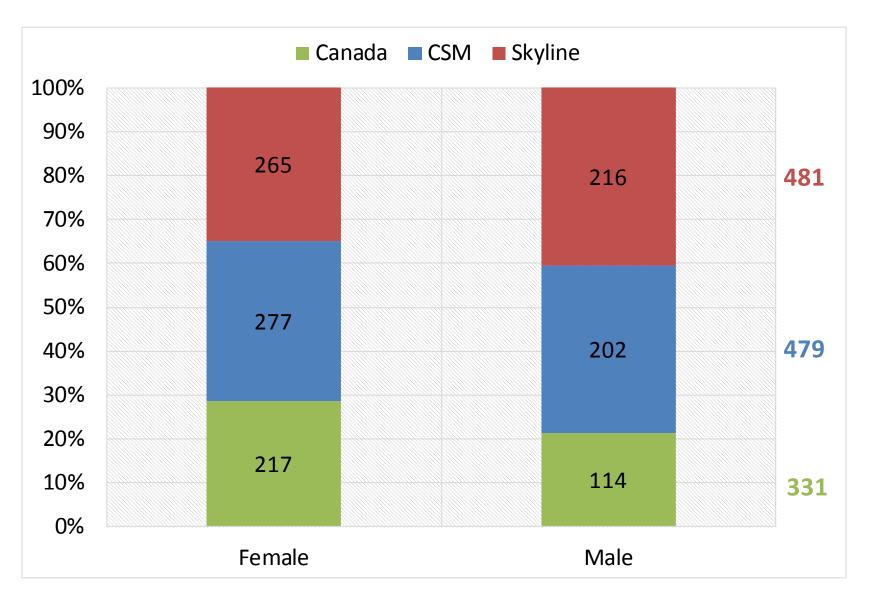


## Percentage of Employee Classification Fall 2014

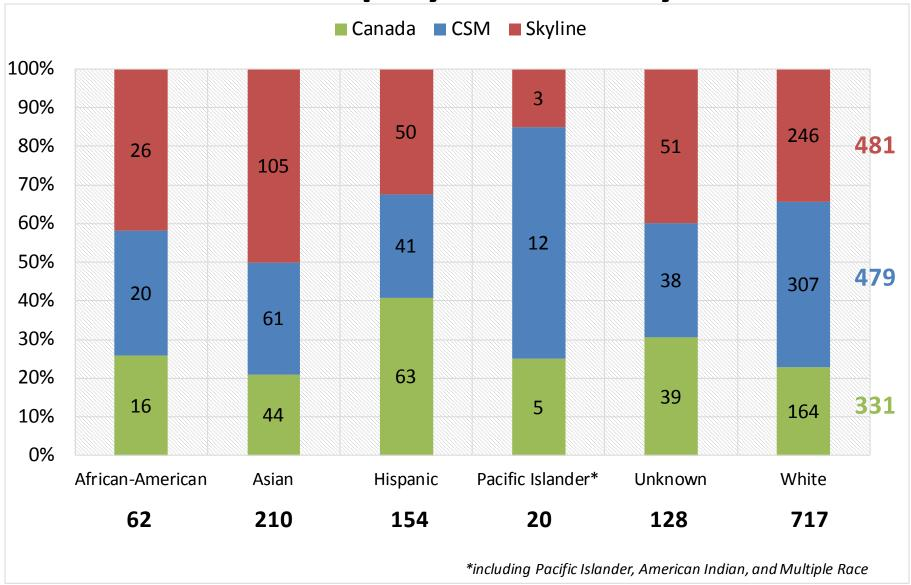
- Classified
- Academic, Temporary
- Academic, Tenured/Tenure Track
- Educational Administrator



#### Number of Employee Gender Fall 2014



#### Number of Employee Ethnicity Fall 2014



## Number of Employee Age Fall 2014

