

Canada College Employee Characteristics Fall 2015

Office of Planning, Research, and Institutional Effectiveness

This report highlights Cañada College's employee's characteristics for Fall 2015 including:

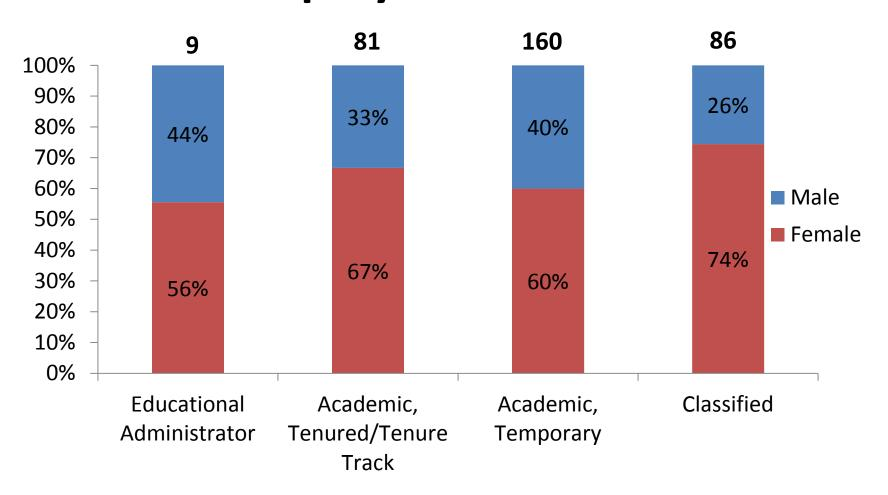
- ☐ Gender
- Ethnicity
- □ Age
- ☐ Employee's classification
 - educational administrators
 - academic tenured/track
 - academic temporary
 - classified professional

The data was from the State Chancellor's Office Data Mart. http://datamart.cccco.edu/Faculty-5taff/Default.aspx

Cañada College in the fall 2015 has:

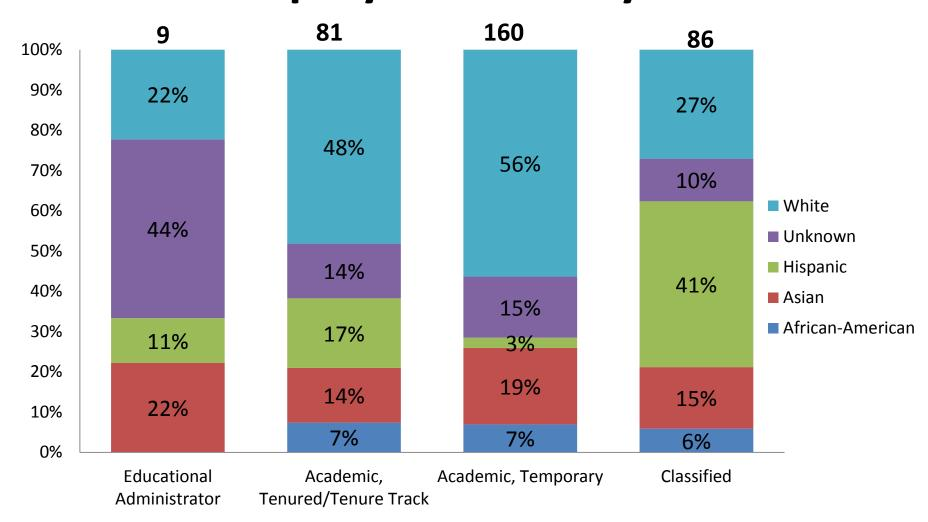
- 9 educational administrators
- 81 academic tenured/track (full-time faculty)
- 160 academic temporary (part-time faculty)
- 86 classified professional
- A total of 336 employees

Cañada Employee Gender Fall 2015



Cañada College has more female employees than male employees across the employee classifications—educational administrator, academic tenured/track, academic temporary, and classified professionals. The gender proportion reflects our student population.

Cañada Employee Ethnicity Fall 2015

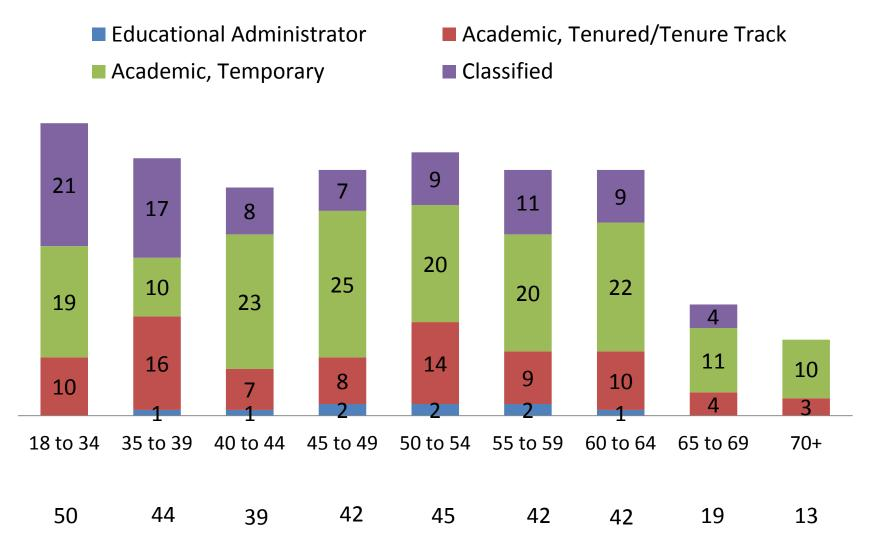


The ethnicity distribution for our classified employees reflects our student population.

^{*} If the ethnic group has less than 5 people, it is not displayed (multi race, American Indian, and Pacific Islander.)



Cañada Employee Age Fall 2015

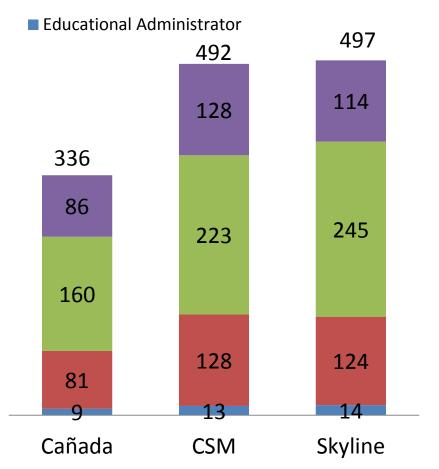


12/9/2016

What is Cañada College's employee's characteristics comparing with our two sister colleges?

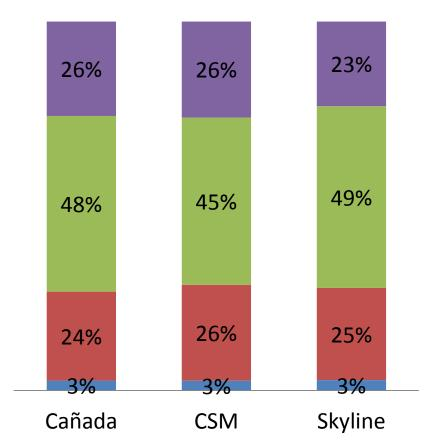
Number of Employee Classification Fall 2015

- Classified
- Academic, Temporary
- Academic, Tenured/Tenure Track

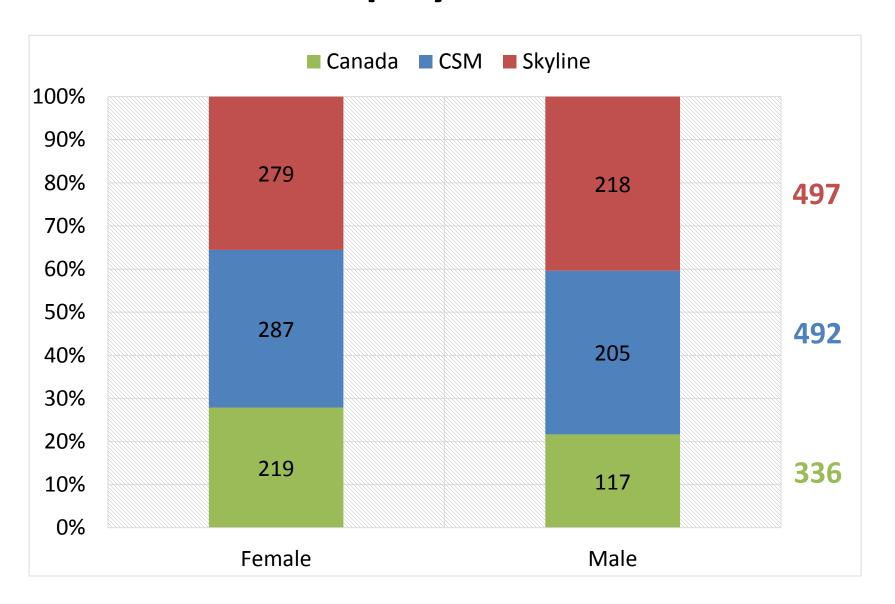


Percentage of Employee Classification Fall 2015

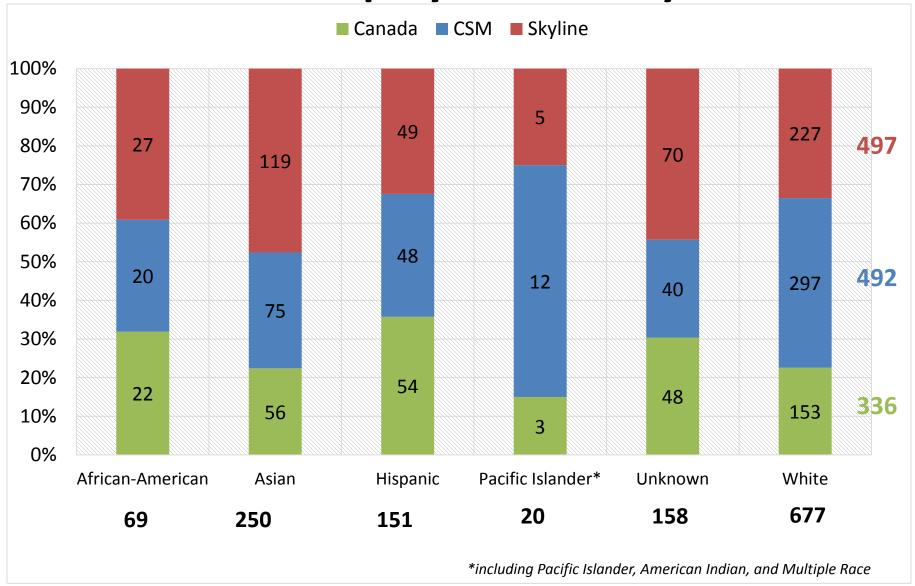
- Classified
- Academic, Temporary
- Academic, Tenured/Tenure Track
- Educational Administrator



Number of Employee Gender Fall 2015



Number of Employee Ethnicity Fall 2015



Number of Employee Age Fall 2015

