

# 2015 Institutional Learning Outcomes (ILO) Assessment

Graduation Survey (Spring 2015)
Community College Survey for Student Engagement (Spring 2015)

Prepared for:

Planning & Budgeting Council

Prepared by:

Assessment Advisory Group

September 2015

Cañada College 4200 Farm Hill Blvd. Redwood City, CA 94061

Cañada 2015 ILO Assessment Page 1 of 27

# TABLE OF CONTENTS

ILO Assessment for 2014-15	3
Background Explanation	3
Executive Summary	
ILO 1: Critical Thinking	
ILO 2: Creativity	
ILO 3: Communication	
ILO 4: Community	11
ILO 5: Quantitative Reasoning	
Disaggregat Data	
Graduation Survey Spring 2015	
Community College Survey for Student Engagement (CCSSE) 2015	

## ILO ASSESSMENT FOR 2014-15

# **Background Explanation**

The College's Institutional Learning Outcomes (ILOs) identify the knowledge, skills, abilities and attitudes that will characterize students who successfully complete a program of study. Consequently, the College surveys its prospective graduates requesting them to perform a self-assessment of their achievement of the ILOs. Although these surveys do not directly assess student performance of ILOs, in essence, the self-assessments serve as an indicator of institutional effectiveness. Survey results from students who do not apply for graduation serve as a point of comparison since they are less likely to have completed their program of study.

The College conducted a <u>Graduation Survey December 2013</u>. We emailed to students who applied for graduation for December 2013. There were **11** students who completed the survey.

The College conducted a <u>Student Satisfaction Survey April 2014</u>. We emailed to 6600 students on March 17, 2014, did three follow-up reminders, and closed the survey on April 20, 2014. There were **1131 students who completed** the survey and **the return rate was 17**%. Of the 1131 respondents, there were **244 (22**%) students who reported having applied for **graduation and/or transfer** the spring semester, 62% indicated that they did not apply for graduation and/or transfer, and 16% that did not respond to this question. Therefore, we use these **244 as our Graduate Group** and the other **887 as our Non-Graduate Group**.

The College conducted a <u>Graduation Survey May 2015</u>. We emailed to 917 students who applied for graduation for fall 2014, spring 2015, and summer 2015, as well as those who claimed to transfer to 4-year universities. There were **161** students who completed the survey and the return rate was about 18%.

The College conducted the <u>Community College Survey of Student Engagement (CCSSE) Spring 2015</u>. There were **565** students who completed the survey and the return rate was 45%. Of these 565 students, there were 117 indicated that they had earned 45 or more credits and 407 students had earned less than 45 credits. Therefore, we use these 117 as our Graduate Group and the other 407 as our Non-Graduate Group.

Cañada 2015 ILO Assessment Page 3 of 27

# **Executive Summary**

Overall, students rated their level of achievement from high to low on these 5 ILOs:

- For the Graduate Survey 2015: Critical Thinking, Community, Creativity, Communication, and Quantitative Reasoning.
- For the CCSSE 2015: Community, Critical Thinking, Creativity, Communication, and Quantitative Reasoning.
- For all surveys: graduates are more confident about their successful attainment of the desired institutional learning outcomes than non-graduates.

Of participate note, the strongest responses in all ILOs items obtained by the following statements.

For the Graduate Survey 2015,

- I can select, evaluate, and use information to support a conclusion. (ILO 1)
- I can work effectively with diverse groups of people to accomplish a task or solve a problem. (ILO 4)
- I can identify the contributions of people from a different economic, social, racial or ethnic background than my own. (ILO 4)

For the CCSSE 2015,

- I can work effectively with diverse groups of people to accomplish a task or solve a problem. (ILO 4)
- I can identify the contributions of people from a different economic, social, racial or ethnic background than my own. (ILO 4)
- I can select, evaluate, and use information to support a conclusion. (ILO 1)

While this result does not signify true weakness or failure, it does indicate there is opportunity for improvement.

For the Graduate Survey 2015, the weakest responses were obtained by the following statements:

- I can use equations to analyze and solve problems. (ILO 5)
- I can critically analyze whether data, presented in graphs, tables or diagrams, support appropriate conclusions. (ILO 5)
- I can find and evaluate sources of information and cite sources. (ILO 3)

For the CCSSE 2015, the weakest responses were obtained by the following statements:

- I can speak clearly and effectively to convey an idea or set of facts. (ILO3)
- I can write clearly and effectively to convey an idea or set of facts. (ILO 3)
- I can use equations to analyze and solve problems. (ILO 5)

In terms of disaggregate data,

(a) Male are more confident about their successful attainment of the desired institutional learning outcomes than female.

Cañada 2015 ILO Assessment Page 4 of 27

- (b) African American students/graduates are more confident about their successful attainment of the desired institutional learning outcomes than other ethnic groups.
- (c) International students/graduates are more confident about their successful attainment of the desired institutional learning outcomes than non-international students/graduates.

Cañada 2015 ILO Assessment Page 5 of 27

# ILO 1: Critical Thinking

# Select, evaluate, and use information to investigate a point of view, support a conclusion, or engage in problem solving.

## Mean Score

Graduate Survey		Satisfaction rvey	Graduate Survey	CC	CSSE
Fall 2013 (N=11)	Spring 2014 Graduates (N=244)	Spring 2014 Non- Graduates (N=887)	Spring 2015 (N=162)	Spring 2015 Graduates (N=117)	Spring 2015 Non- Graduates (N=407)
3.57	3.34	3.24	3.52	3.35	3.18

Average of items from Table 1

1=Strongly Disagree, 2=Disagree, 3=Agree, 4=Strongly Agree

Table 1. Mean Score

	Graduate Survey	Student Satisfaction Survey		Graduate Survey		SSE
ILO I: Critical Thinking-related questions	Fall 2013	Spring 2014 Graduates	Spring 2014 Non- Graduates	Spring 2015	Spring 2015 Graduates	Spring 2015 Non- Graduates
30. Through my educational experience at Cañada College, I can apply theories or concepts to solving practical problems.	3.53	3.34	3.22	3.50	3.31	3.16
31. Through my educational experience at Cañada College, I can analyze the basic elements of an argument, idea, or theory.	3.56	3.31	3.22	3.51	3.34	3.18
32. Through my educational experience at Cañada College, I can select, evaluate, and use information to support a conclusion.	3.63	3.38	3.29	3.55	3.40	3.19

Cañada 2015 ILO Assessment Page 6 of 27

# ILO 2: Creativity

## Produce, combine, or synthesize ideas in creative ways within or across disciplines.

#### Mean Score

Graduate Survey		Satisfaction rvey	Graduate Survey	CC	CSSE
Fall 2013 (N=11)	Spring 2014 Graduates (N=244)	Spring 2014  Non- Graduates	Spring 2015 (N=162)	Spring 2015 Graduates (N=117)	Spring 2015 Non- Graduates
3.58	3.33	(N=887) 3.24	3.48	3.29	(N=407) 3.16

Average of items from Table 2

1=Strongly Disagree, 2=Disagree, 3=Agree, 4=Strongly Agree

Overall, the ILO 2 score for graduates is higher than the score for non-graduates.

Table 2

	Graduate Survey	Student Satisfaction Survey		Graduate Survey		SSE
ILO 2: Creative Skills-related questions	Fall 2013	Spring 2014 Graduates	Spring 2014 Non- Graduates	Spring 2015	Spring 2015 Graduates	Spring 2015 Non- Graduates
33. Through my educational experience at Cañada College, I can draw from a variety of sources and inspirations to create unique, imaginative or innovative ideas or works.	3.63	3.30	3.20	3.46	3.25	3.15

Cañada 2015 ILO Assessment Page 7 of 27

	Graduate Survey	Student Satisfaction Survey		Graduate Survey	CC	SSE
ILO 2: Creative Skills-related questions	Fall 2013	Spring 2014 Graduates	Spring 2014 Non- Graduates	Spring 2015	Spring 2015 Graduates	Spring 2015 Non- Graduates
34. Through my educational experience at Cañada College, I can identify and evaluate multiple approaches to solving problems.	3.63	3.31	3.25	3.46	3.29	3.15
35. Through my educational experience at Cañada College, I can apply the knowledge or skills that I acquired in one discipline to work that I do in another discipline.	3.47	3.39	3.26	3.53	3.35	3.18

Cañada 2015 ILO Assessment Page 8 of 27

## ILO 3: Communication

Use language to effectively convey an idea or a set of facts, including the accurate use of source material and evidence according to institutional and discipline standards.

#### Mean Score

Graduate Survey		Satisfaction rvey	Graduate Survey	CC	CSSE
Fall 2013 (N=11)	Spring 2014 Graduates (N=244)	Spring 2014 Non- Graduates (N=887)	Spring 2015 (N=162)	Spring 2015 Graduates (N=117)	Spring 2015 Non- Graduates (N=407)
3.59	3.37	3.24	3.48	3.26	3.12

Average of items from Table 3

1=Strongly Disagree, 2=Disagree, 3=Agree, 4=Strongly Agree

Overall, the ILO 3 score for graduates is higher than the score for non-graduates.

Table 3

	Graduate Survey	Student Satisfaction Survey						SSE
ILO 3: Communication-related questions	Fall 2013	Spring 2014 Graduates	Spring 2014 Non- Graduates	Spring 2015	Spring 2015 Graduates	Spring 2015 Non- Graduates		
36. Through my educational experience at Cañada College, I can speak clearly and effectively to convey an idea or set of facts.	3.58	3.31	3.22	3.48	3.28	3.08		

Cañada 2015 ILO Assessment

	Graduate Survey	Student Satisfaction Survey		Graduate Survey	CCS	SSE
ILO 3: Communication-related questions	Fall 2013	Spring 2014 Graduates	Spring 2014 Non- Graduates	Spring 2015	Spring 2015 Graduates	Spring 2015 Non- Graduates
37. Through my educational experience at Cañada College, I can write clearly and effectively to convey an idea or set of facts.	3.63	3.35	3.26	3.51	3.22	3.12
38. Through my educational experience at Cañada College, I can find and evaluate sources of information and cite sources appropriately according to institutional and discipline standards.	3.53	3.40	3.24	3.45	3.21	3.13
39. Through my educational experience at Cañada College, I can integrate ideas or information from a variety of sources into a document or report.	3.63	3.41	3.25	3.50	3.33	3.16

Cañada 2015 ILO Assessment Page 10 of 27

# ILO 4: Community

# Understand and interpret various points of view that emerge from a diverse world of peoples and cultures.

## Mean Score

Graduate Survey		Satisfaction rvey	Graduate Survey	CC	CSSE
Fall 2013 (N=11)	Spring 2014 Graduates (N=244)	Spring 2014 Non- Graduates (N=887)	Spring 2015 (N=162)	Spring 2015 Graduates (N=117)	Spring 2015 Non- Graduates (N=407)
3.67	3.44	3.31	3.52	3.33	3.22

Average of items from Table 4 1=Strongly Disagree, 2=Disagree, 3=Agree, 4=Strongly Agree

## Table 4

	Graduate Survey			Graduate Survey	CCS	SSE
ILO 4: Community-related questions	Fall 2013	Spring 2014 Graduates	Spring 2014 Non- Graduates	Spring 2015	Spring 2015 Graduates	Spring 2015 Non- Graduates
40. Through my educational experience at Cañada College, I can understand the perspective of people who hold religious beliefs, political opinions, or personal values that substantially differ from my own.	3.63	3.43	3.30	3.47	3.29	3.18

Cañada 2015 ILO Assessment Page 11 of 27

	Graduate Survey			Graduate Survey	CCS	SSE
ILO 4: Community-related questions	Fall 2013	Spring 2014 Graduates	Spring 2014 Non- Graduates	Spring 2015	Spring 2015 Graduates	Spring 2015 Non- Graduates
42. Through my educational experience at Cañada College, I can work effectively with diverse groups of people to accomplish a task or solve a problem.	3.84	3.44	3.32	3.54	3.32	3.27
43. Through my educational experience at Cañada College, I can identify the contributions of people from of a different economic, social, racial or ethnic background than my own.	3.53	3.46	3.31	3.54	3.38	3.22

Cañada 2015 ILO Assessment Page 12 of 27

# ILO 5: Quantitative Reasoning

Represent complex data in various mathematical forms (e.g., equations, graphs, diagrams, tables, and words) and analyze these data to draw appropriate conclusions.

#### Mean Score

Graduate Survey	Student Satisfaction Survey		Graduate Survey	CCSSE		
Fall 2013 (N=11)	Spring 2014 Graduates (N=244)	Spring 2014 Non- Graduates (N=887)	Spring 2015 (N=162)	Spring 2015 Graduates (N=117)	Spring 2015 Non- Graduates (N=407)	
3.46	3.31	3.18	3.42	3.27	3.11	

Average of items from Table 4
1=Strongly Disagree, 2=Disagree, 3=Agree, 4=Strongly Agree

#### Table 4

	Graduate Survey	Student Satisfactio n Survey	Graduate Survey	CCSSE	Graduate Survey	Student Satisfaction Survey
	Fall 2013	Spring 2014 Graduates	Spring 2014 Non- Graduates	Spring 2015	Fall 2013	Spring 2014 Graduates
44. Through my educational experience at Cañada College, I can use equations to analyze and solve problems.	3.42	3.32	3.16	3.38	3.27	3.10
45. Through my educational experience at Cañada College, I can make judgments and draw conclusions from data presented in graphs, tables, or diagrams.	3.53	3.31	3.20	3.46	3.27	3.12

Cañada 2015 ILO Assessment Page 13 of 27

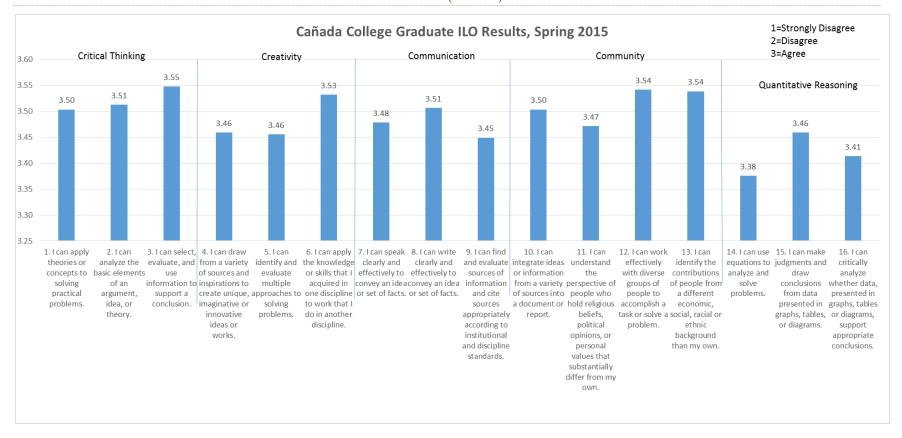
	Graduate Survey	Student Satisfactio n Survey	Graduate Survey	CCSSE	Graduate Survey	Student Satisfaction Survey
	Fall 2013	Spring 2014 Graduates	Spring 2014 Non- Graduates	Spring 2015	Fall 2013	Spring 2014 Graduates
46. Through my educational experience at Cañada College, I can critically analyze whether data, presented in graphs, tables or diagrams, support appropriate conclusions.	3.42	3.29	3.19	3.41	NA	NA

Cañada 2015 ILO Assessment Page 14 of 27

#### **DISAGGREGAT DATA**

#### **GRADUATION SURVEY SPRING 2015**

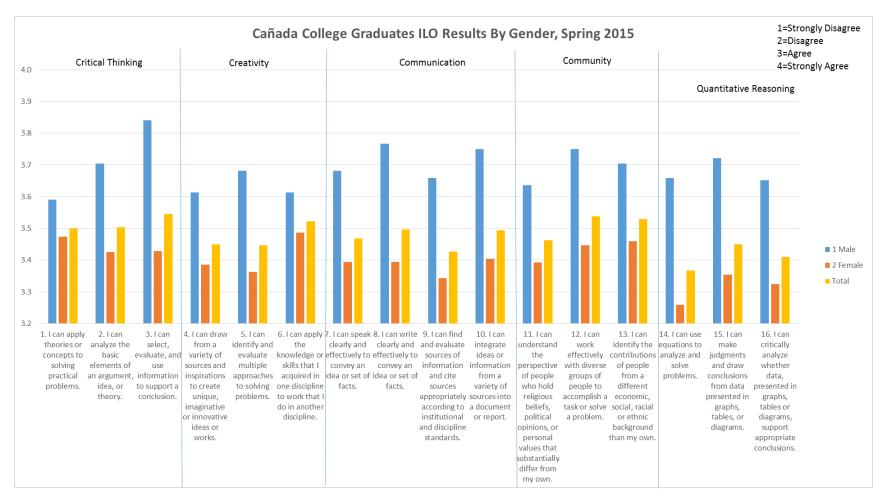
#### TOTAL (N=162)



Cañada 2015 ILO Assessment Page 15 of 27

#### **GENDER**

Male=44; Female=114; Total=160

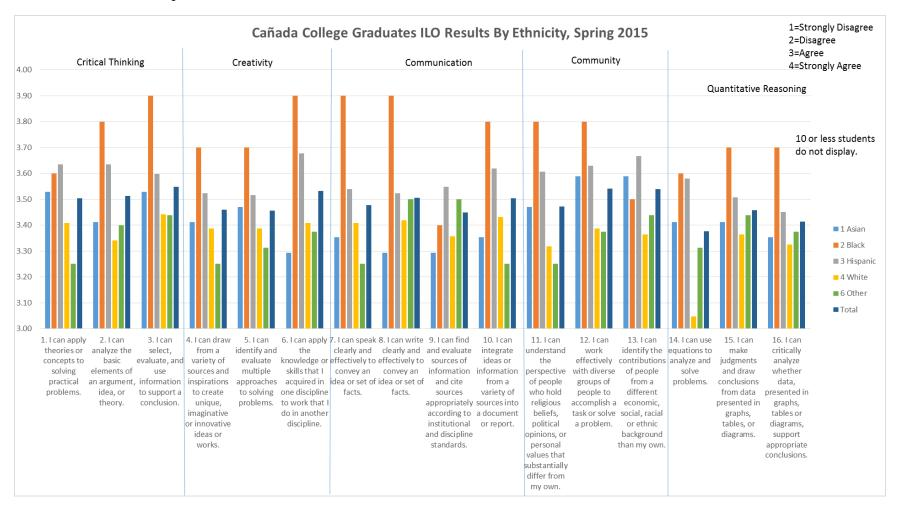


<sup>\*</sup> p<.05: #2, 3, 5, 7, 8, 9, 10, 12, 14, 15, and 16

Cañada 2015 ILO Assessment Page 16 of 27

#### **ETHNICITY**

Asian=17; Black=10; Hispanic=63; White=44; Other=16; Total=160

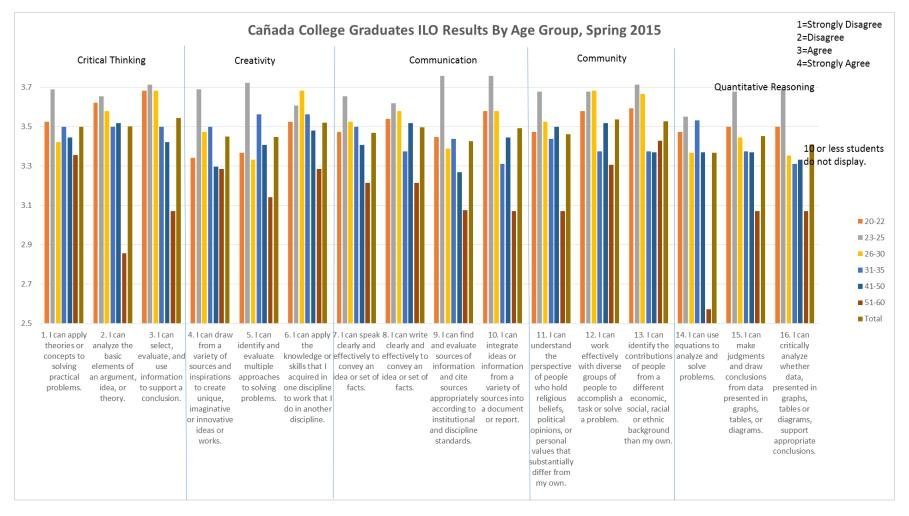


<sup>\*</sup> p<.05: #6, and 14

Cañada 2015 ILO Assessment Page 17 of 27

#### AGE GROUP

Age 20-22=38; Age 23-25=29; Age 26-30=19; Age 31-35=16; Age 41-50=27; Age 51-60=14; Total=162

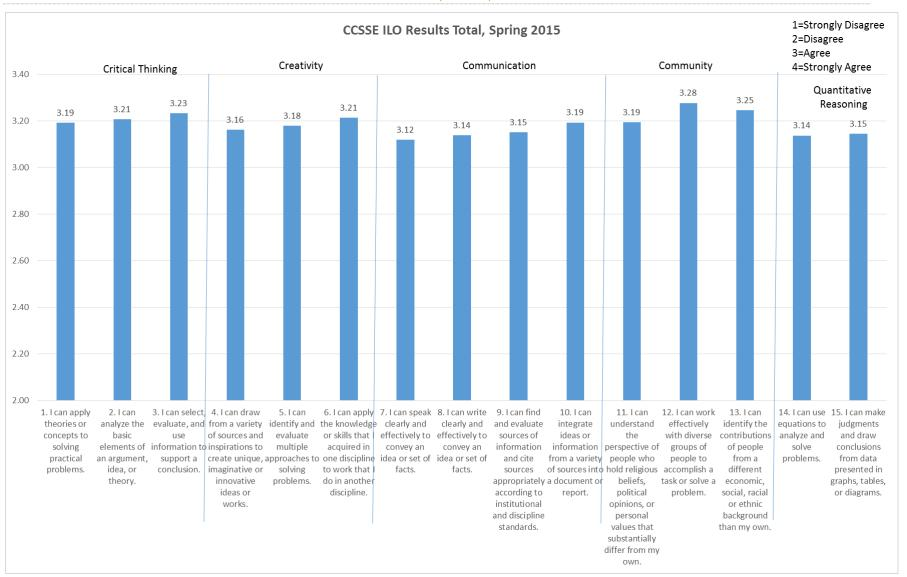


<sup>\*</sup> p<.05: #2, 10, and 14

Cañada 2015 ILO Assessment Page 18 of 27

## COMMUNITY COLLEGE SURVEY FOR STUDENT ENGAGEMENT (CCSSE) 2015

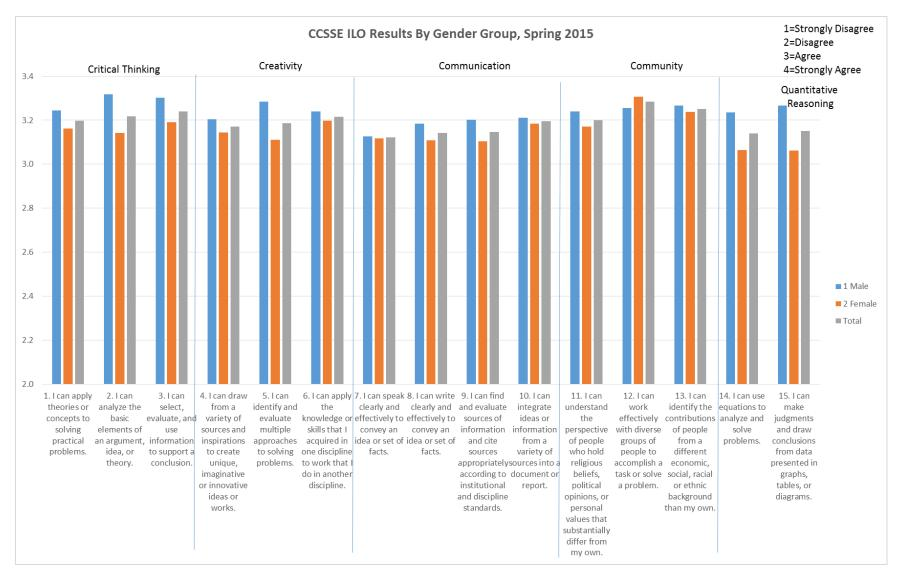
## TOTAL (N=565)



Cañada 2015 ILO Assessment Page 19 of 27

#### **GENDER**

#### Male=230; Female=298

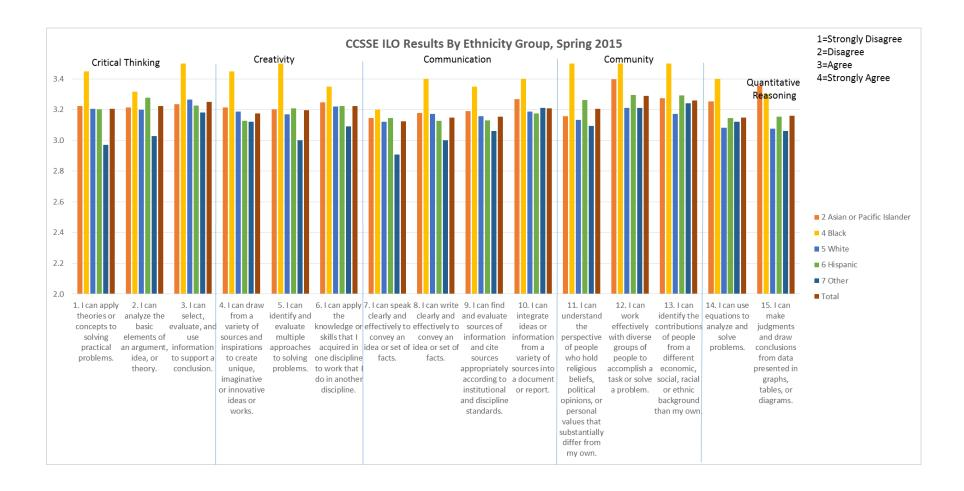


\* p<.05: #2, 3, 5, 14, and 15

Cañada 2015 ILO Assessment Page 20 of 27

#### **ETHNICITY**

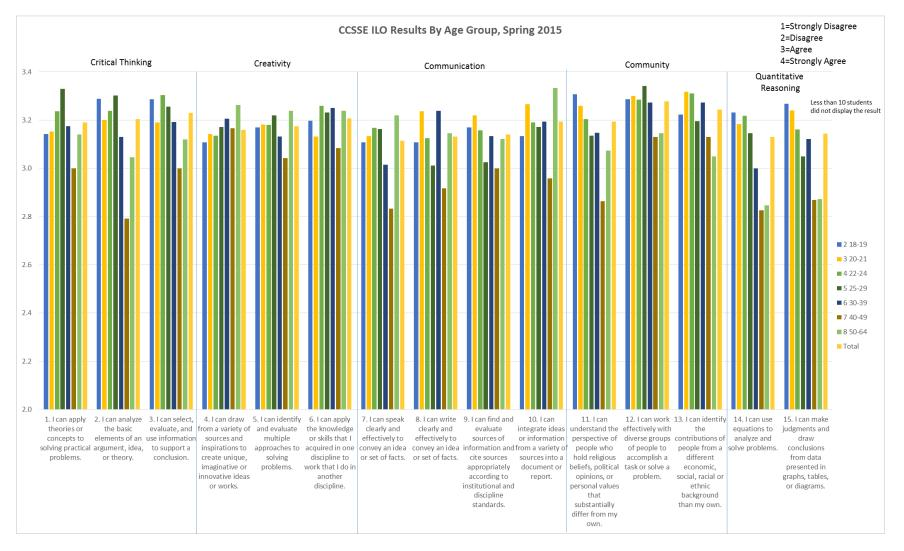
## Asian or Pacific Islander=89; Black=20; White=161; Hispanic=217; Other=33



Cañada 2015 ILO Assessment Page 21 of 27

#### **AGE GROUP**

Age 18-19=112; Age 20-21=105; Age 22-24=89; Age 25-29=82; Age 30-39=69; Age 40-49=24; Age 50-64=43

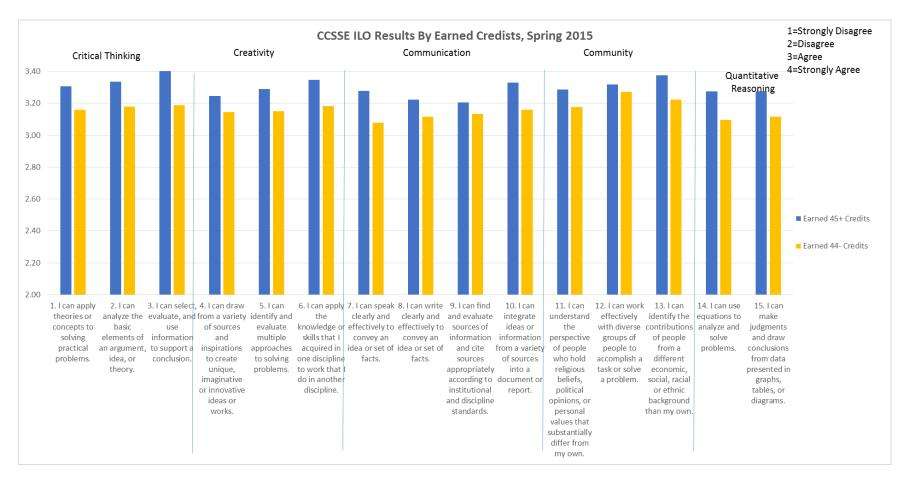


<sup>\*</sup> p<.05: #2, 14, and 15

Cañada 2015 ILO Assessment Page 22 of 27

#### **GRADUATES**

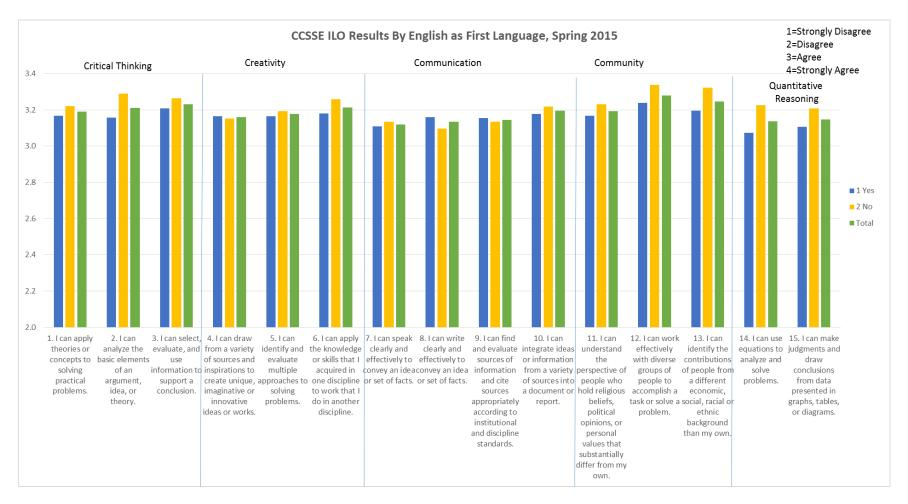
#### Graduates (Earned 45+ Credits) =117; Non-Graduates (Earned <45 Credits) =407



\* p<.05: #1, 2, 3, 6, 7, 10, 13, 14, and 15

Cañada 2015 ILO Assessment Page 23 of 27

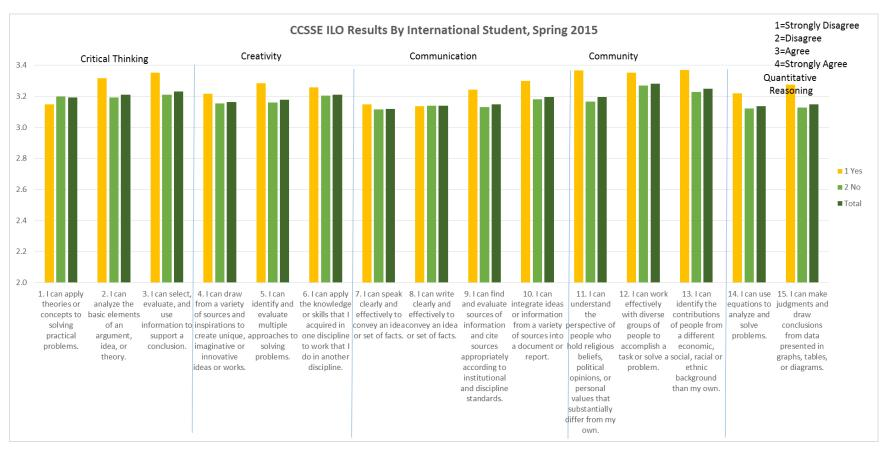
Yes= 310; No=218



\* p<.05: #2 and #14

Cañada 2015 ILO Assessment Page 24 of 27

#### Yes=74; No=454



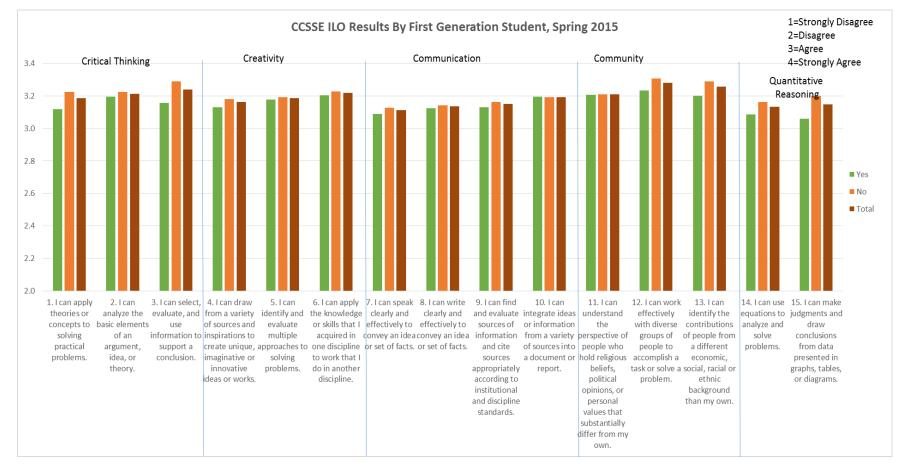
\* p<.05: #11

Cañada 2015 ILO Assessment Page 25 of 27

#### FIRST GENERATION

Yes (First Generation--No Colleges for Both Parents) = 193;

No (Not First Generation – College for One or Both Parents) = 310



\* p<.05: #3 and #15

Cañada 2015 ILO Assessment Page 26 of 27

## RECOMMENDATIONS

- 1. Continue using these assessment tools in order to determine if the patterns we are observing persist over time.
- 2. Ask ACES (Academic Committee for Equity and Success) to provide IPC, SSPC, APC with relevant information to facilitate discussion of the significance of these assessment results from an equity and success perspective.

Cañada 2015 ILO Assessment Page 27 of 27